

Residential and Commercial Air Duct Products Catalog No. 29 January 2023



Serving the HVAC Industry Since 1964



Residential and Commercial Air Duct Products INDEX

Residential Products

Page	Contents
1	Snaplock Pipe, Rigid Vent Pipe 10ft. Joints, Aluminum Flexible Pipe
2	Adjustable Elbows and Angles, Tees, Reducers, Wyes
3	Takeoffs for Round and Rectangular Steel Duct, Register Boots and Boxes
4	Insulated Register Boots and Boxes, R-4.2 and R-6.0
5	Insulated Register Boxes, R-6.0 & R-8.0 and Boxes with Gasket
6	Ceiling Radiation Damper Boxes
7	Starting Collars; No. 261 Series, No. 720 Series, No. 650 Series
8	Starting Collars; No. 616 Series, Round Damper Sleeves, Flex Duct Connector, Backup
	Ring, and No. 620 Series
9	Starting Collars; No. 710 Series and No. 711 Series
10	Starting Collars; No. 310 Series and No. 311 Series
11	The Dryerbox and Exhaust Vents
12	Stands for Air Handler Units, Condensing Unit Tie Down Brackets
13	Radius Plenums, Drain Pans, Unit Adapters, Duct Board Boxes, Plenum Box Legs
14	Filter Housings, Can Stock, End Cap, Manual Volume Damper, Condensing Unit
Cover, Li	ine Covers and Expand-O-Duct
15	Plenums, Square to Round Transitions, Round Flex Connectors
16	Passive Return Sleeves, Duct Hangers, Mounting Brackets
17	Vent Tops, Flashings, Wallstack and Fittings
18	Mobile Home Duct Work Fittings and Duct Kits

Commercial Products

19	Commercial Duct Full Service Provider Information
20	Rectangular Duct and Fittings: S-Lock & Drive Type and Bolt Together Type B
21	Turning Vane & Vane Rail, Transverse Duct Connections, Slot Diffuser Plenums
22	Single Wall Spiral Duct Work
23	Single Wall Spiral Duct Work with The Edge Gasket System
24	Single Wall Flat Oval Spiral Duct Work
25	Double Wall Spiral Duct Work
26	Access Doors
27	Commercial Damper Sleeves and Ceiling Diffuser Adapters
28-31	Commercial Takeoff Fittings
32-33	Numerical Index

RETURN POLICY

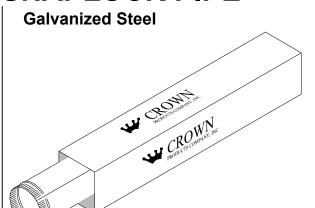
All returned material must be approved by Crown Products Company, Inc., prior to returning. A **"Product Return Request Form"** must be completed and returned with the material. Non-stock items may not be returned. A 15% restocking fee will be applied to all accepted returns.

WARRANTY -

Crown Products Company, Inc. warrants that the air ducts and fittings it manufactures are produced in accordance with the standards and specifications shown in this catalog. No warranty of suitability for any particular purpose, nor any other presentation or warranty, whether expressed or implied, is made respecting these products.



SNAPLOCK PIPE



101 SNAPLOCK PIPE

Sizes: 3" through 24" diameter

DIAMETER	LENGTH	PACKAGING
3" - 14"	2 Ft.	20' per bundle
3" - 9"	5 Ft.	50' per carton
10" - 14"	5 Ft.	30' per bundle
12" - 20"	3 Ft.	30' per bundle
22" - 24"	3 & 4 Ft.	No Standard
		Packaging

Gauges:

Pipe is available in U.S. Gauges 30 ga. thru 24 ga. in Reeves Snaplock 22 ga. in ACME Lock (Hammerlock)

RIGID VENT PIPE

Galvanized Steel

100 RIGID VENT PIPE

- 3" Diameter available in 28 & 26 Gauge
- 4" Diameter available in 28 & 26 Gauge

RL-5 Grooved Seam Pipe Lock

10 Ft. long joints

Standard Packaging: 1,000 Ft. per pallet

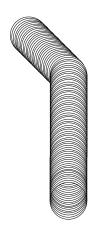
ALUMINUM FLEXIBLE PIPE

105 FLEX PIPE

Not recommended for range hood duct.

Ideal for bathroom and other air duct requirements.

Furnished in 8-Ft. sections.



Duct Nominal Diameter (I.D.)	3" through 12"
Recommended Bend Radius	1.5 x Diameter to Center Line of Duct
Temperature Range	-60°F to +600°F
Maximum Operating Pressure	10" w.c. positive & 12" w.c. negative; 5,500 FPM
Listed U.L. 181	Class 0 Air Duct, meets requirements - NFPA Bulletin 90-A

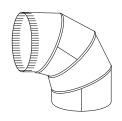
107 FLEX PIPE

8-Ft. section - compressed to 38" long. Compressed aluminum pipe is not covered by the U.L. 181 test procedure.



ADJUSTABLE ELBOWS 90°

Galvanized Steel



111 ADJUSTABLE ELBOW

Sizes: 3" - 24" diameter

(Elbows 22" - 24" diameter are 5-piece elbows.)

PACKAGING

12 per carton 8 per carton

4 per carton 2 per carton

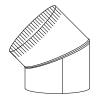
2 pci cartori

4 per bundle, strapped

"B"

ADJUSTABLE ANGLE 45°

Galvanized Steel

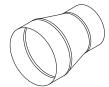


121 ADJUSTABLE ANGLE

Sizes: 4" - 24" diameter Gauges: 30 ga. - 22 ga.

REDUCER-INCREASER

Galvanized Steel

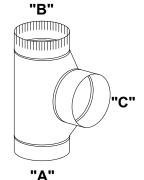


265 TAPERED REDUCER



266 FLAT REDUCER

TEES Galvanized Steel



271

DIAMETER

3" - 8"

9" - 10"

12" - 16"

18" 20" - 24"



"A"

271-T (TAP-IN DESIGN)

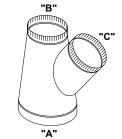
COLLAR SIZE	GAUGE
3" - 8"	30
9" - 12"	28
14" - 18"	26
20" - 24"	24

FOR REDUCING TEES ORDER AS "A" x "B" x "C"

WYES Galvanized Steel



276 IN LINE WYE



276-T TAP-IN WYE

"B" "C"

>

277 BULL NOSE

"B"

279 2-WAY ADJUSTABLE WYE

278 1-WAY ADJUSTABLE WYE

(NOT SHOWN)

COLLAR "A" SIZE	GAUGE
∕\" Q"	30

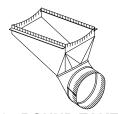
4" - 8" 30 9" - 14" 28 16" - 22" 26 24" 24

ORDER AS "A" x "B" x "C"

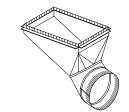


TAKEOFFS

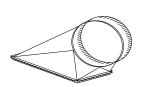
Galvanized Steel







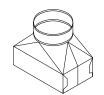
306 ADJUSTABLE TAKEOFF



309 SIDE TAKEOFF

REGISTER BOOTS & BOXES

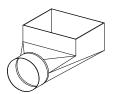
Galvanized Steel



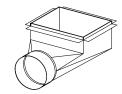
241 STRAIGHT BOOT



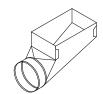
242 FRAMED BOOT



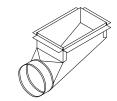
243 90° ANGLE BOOT



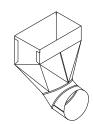
243-F 90° ANGLE BOOT with DRYWALL FLANGE



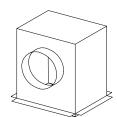
244 CENTER END BOOT



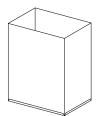
244-F CENTER END BOOT with DRYWALL FLANGE



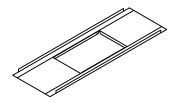
246 ADJUSTABLE BOOT



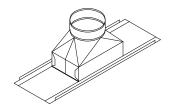
269 REGISTER BOX



357 BLIND BOX 12" HIGH



354 PLASTER FRAME

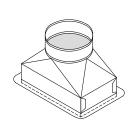


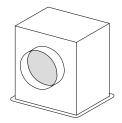
356 PLASTER FRAME with STRAIGHT BOOT INSTALLED

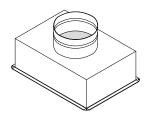


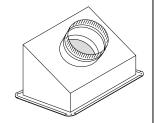
INSULATED REGISTER BOOTS & BOXES R-4.2

GALVANIZED STEEL with R-4.2 INTERNAL INSULATION









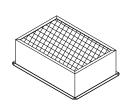
1242 FRAMED BOOT 1269 FRAMED BOX

1275 FRAMED BOX 4" HIGH

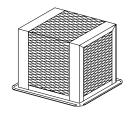
1293 SLANT TOP BOX

DUCT BOARD BOXES R-4.2

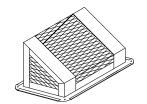
GALVANIZED STEEL REINFORCED DUCT BOARD BOXES



1288 4" HIGH with FLANGE 1284 4" HIGH without FLANGE (Not Shown)



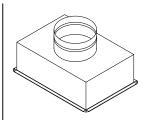
1292 (11" HIGH) Maximum Side Collar 8" Round



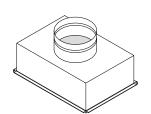
1298 SLANT TOP BOX

INSULATED REGISTER BOOTS & BOXES R-6.0

GALVANIZED STEEL with R-6.0 INTERNAL INSULATION



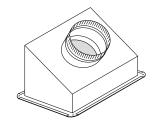
1575 FRAMED BOX SILVER INTERIOR



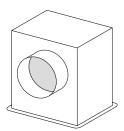
1580 FRAMED BOX **BLACK INTERIOR**



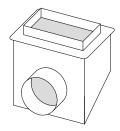
1242-FL BOOT **BLACK INTERIOR**



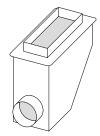
1293-FL SLANTED TOP **BLACK INTERIOR**



1269-FL FRAMED BOX **BLACK INTERIOR**



1243-FL FLOOR BOOT **BLACK INTERIOR**



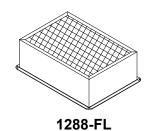
1244-FL FLOOR BOOT **BLACK INTERIOR**

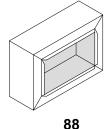


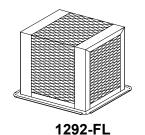
DUCT BOARD BOXES R-6.0

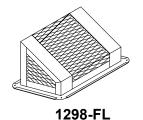
GALVANIZED STEEL REINFORCED DUCT BOARD BOXES

ALL WITH BLACK INTERIORS



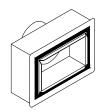




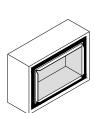


INSULATED REGISTER BOXES R-6.0

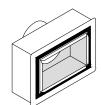
WITH THERMA SEAL GASKET



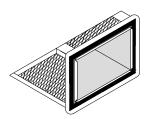
1575-G FRAMED BOX **SILVER INTERIOR**



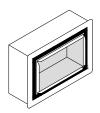
88-G DUCT BOARD BOX **BLACK INTERIOR**



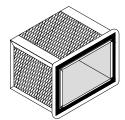
1580-G FRAMED BOX **BLACK INTERIOR**



1298-FLG SLANT TOP BOX **BLACK INTERIOR**



1288-FLG DUCT BOARD BOX **BLACK INTERIOR**

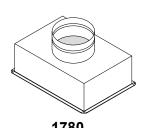


1292-FLG DUCT BOARD BOX **BLACK INTERIOR**

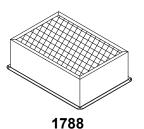
Therma Seal Gasket applied for sealing box to building envelope.

INSULATED REGISTER BOXES R-8.0

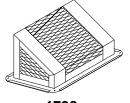
WITH BLACK INTERIORS



1780



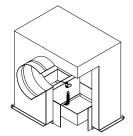
1792



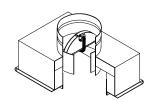
1798



CEILING RADIATION DAMPER BOXES

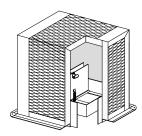


1565-CRD
CEILING RADIATION DAMPER BOX
SIDE ENTRY COLLAR

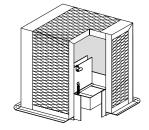


1575-CRD
CEILING RADIATION DAMPER BOX
TOP ENTRY COLLAR

- Galvanized steel with R-6.0 internal insulation.
- Ready to be installed and connected to supply duct.
- Hanger brackets optional.
- One hour rated CRD/Register/Grille assembly with CRD/Plenum Box assembly for use in floor-ceiling & roof-ceiling wood truss assemblies U.L. Design L-563, L-585, P-544, P547.
- Install with Crown No. 1252 Mounting Bracket (see below) or Crown No. 1260 18 gauge Mounting Angle (see below).
- W No. 1565-CRD: Min. size = 4" x 4" 4"Ø Max. size = 16" x 16" (256 sq. in.) 10"Ø
- W No. 1575-CRD: Min. size = 4" x 4" 4"Ø Max. size = 16" x 16" (256 sq. in.) 12"Ø



1292-CRD
CEILING RADIATION DAMPER BOX
R-4.2 DUCT BOARD



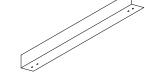
1592-CRD
CEILING RADIATION DAMPER BOX
R-6.0 DUCT BOARD

- Galvanized Steel Frame with Duct Board Top & Sides, Black Interior.
- Duct Board Top & Sides Allow for Various Collar Inlet Sizes, Field Installed.
- One hour rated Ceiling Radiation Damper and Fiberglass Plenum Box assembly for use in floor-ceiling & roof-ceiling wood truss assemblies U.L. Design L-563, L-585, P-544, P-547.
- Install with Crown No. 1252 Mounting Bracket (see below) or Crown No. 1260 18 gauge Mounting Angle (see below).
- Maximum Register Size = 16" x 16" (Maximun Area 256 sq. in.), Maximum Height = 16", Maximum Collar Size = 10"Ø.



1250 MOUNTING BRACKET

24 GAUGE



1260 MOUNTING ANGLE 18 GAUGE, 1½" x 1½" x 26" LONG



STARTING COLLARS

FOR SHEET METAL DUCT



261 TAB COLLAR 3" LONG



261-D with DAMPER



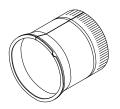
261-L 6" LONG



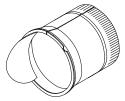
261-DS DAMPER & 2" STANDOFF

SPIN-IN COLLARS

FOR SHEET METAL DUCT



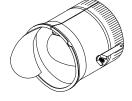
720 CRIMP & BEAD



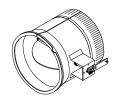
722 with SCOOP



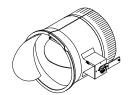
724 with DAMPER



726
with SCOOP
and DAMPER



724-DSO with DAMPER and 2" STANDOFF



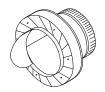
726-DSO with SCOOP, DAMPER and 2" STANDOFF

RING SEAL COLLARS

FOR SHEET METAL DUCT



650 COLLAR



652 with SCOOP



654 with DAMPER



656 with SCOOP and DAMPER

Ring Seal Collar - No Tabs

Install with sheet metal screws, #8 x ½", holes provided.



TAB COLLARS

FOR 1" and 11/2" DUCT BOARD



616 TAB COLLAR



616-D with DAMPER



616-DS with SCOOP and DAMPER



616-DSO with 2" STANDOFF



616-KD NESTED COLLAR



616-G with GASKET



616-DG with DAMPER and GASKET



616-GDSO
with GASKET and
2" STANDOFF

DAMPER SLEEVE, CONNECTOR & INSIDE RING



175 DAMPER SLEEVE



175-X DAMPER SLEEVE WITH 2" STANDOFF



680 FLEX DUCT CONNECTOR



619 INSIDE BACK-UP RING

TWIST LOCK COLLARS

FOR 1" and 1½" DUCT BOARD "FL" COLLARS FIT 1½" DUCT BOARD



620 / 620-FL with BEAD



622 / 622-FL with SCOOP



624 / 624-FL with DAMPER



624-DSO / 624-FL-DSO with DAMPER and 2" STANDOFF



626 / 626-FL with DAMPER and SCOOP



626-DSO / 626-FL-DSO with SCOOP, DAMPER and 2" STANDOFF

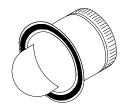


FLAT TAP COLLARS

WITH THERMA SEAL GASKET OFF RECTANGULAR DUCT



710 COLLAR



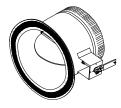
712 with SCOOP



714 with DAMPER



716 with SCOOP and DAMPER



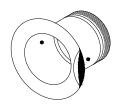
714-DSO with DAMPER and 2" STANDOFF



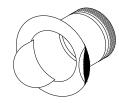
716-DSO with SCOOP, DAMPER and 2" STANDOFF

FLAT TAP COLLARS

WITH PEEL OFF PAPER GASKET OFF RECTANGULAR DUCT



711 COLLAR



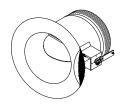
713 with SCOOP



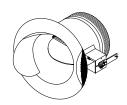
715 with DAMPER



717 with SCOOP and DAMPER



715-DSO with DAMPER and 2" STANDOFF



717-DSO with SCOOP, DAMPER and 2" STANDOFF



SADDLE TAP COLLARS

WITH THERMA SEAL GASKET OFF ROUND PIPE



310 COLLAR



312 with SCOOP



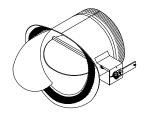
314 with DAMPER



316 with SCOOP and DAMPER



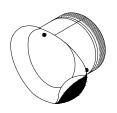
314-DSO with DAMPER and 2" STANDOFF



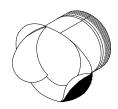
316-DSO with SCOOP, DAMPER and 2" STANDOFF

SADDLE TAP COLLARS

WITH PEEL OFF PAPER GASKET OFF ROUND PIPE



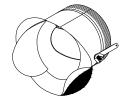
311 COLLAR



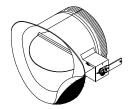
313 with SCOOP



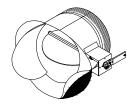
315 with DAMPER



317 with SCOOP and DAMPER



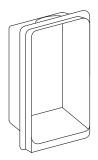
315-DSO with DAMPER and 2" STANDOFF



317-DSO with SCOOP, DAMPER and 2" STANDOFF



DRYERBOX & EXHAUST VENTS



700-350 Upflow: For use in 2 x 4 stud wall **700-425 Upflow:** For use in 2 x 6 stud wall **700-3D Downflow:** For use in 2 x 4 stud wall **700-4D Downflow:** For use in 2 x 6 stud wall

700-480 Upflow or Downflow: For use with Pedestal Dryer (2 x 6 wall)

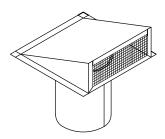
One-piece die stamped 22 gauge aluminized steel (rigid, rust free and paintable).

Accepts 4" diameter snaplock pipe for venting to the wall, roof or floor.

Eliminates restrictive bends in the flex hose.

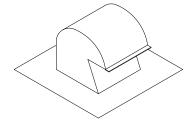
Dryers can be installed right against the wall.

700-350: 6 per carton. 700-425: 5 per carton. 700-3D: 6 per carton. 700-4D: 5 per carton. 700-480: 5 per carton.



SIDEWALL VENTS

349 VENT with Screen (Shown)
349-D VENT with Flapper Damper
349-SD VENT with Screen & Damper



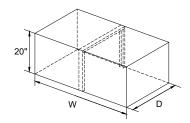
350 ROOF CAP

- 350 supplied with round collar in bottom plate and screen in top opening.
- **₩ 350-D** supplied with round collar in bottom plate and gravity damper (no screen).
- **350-R** supplied with rectangular hole in bottom plate and screen in top opening.
- **₩ 350-RD** supplied with rectangular hole in bottom plate and gravity damper (no screen).
- **350-DS** and **350-RDS** with damper and screen.



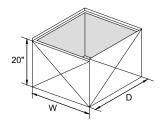
301- CB UNIT STAND

- 24 gauge Galvanized Steel. R-6 Internal Insulation.
- 20" tall, 22 gauge 1" x 2" x 1" channel for C/L bracing/support.



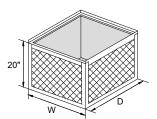
301-SM UNIT STAND

- w 26 gauge Galvanized Steel.
- **W** R-6 internal insulation.
- Recessed flange at top allows for securing Air Handler to stand.



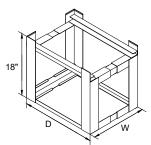
301-DB UNIT STAND

- w 24 gauge Galvanized Steel frame and bottom.
- * R-6 duct board sides and bottom.
- Recessed flange at top allows for securing Air Handler to stand.



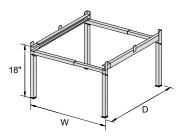
500 ADJUSTABLE RETURN AIR STAND

- Stand fits most 1½ through 3 ton Air Handlers.
- 18 gauge Galvanized Steel with spot welded seams.
- Built in Filter Rack.
- ₩ 18" High, 22" Deep, 14" 25" Adjustable Width Dimension.



600 ADJUSTABLE AIR HANDLER STAND

- 2-Way Adjustable. 18" High. 1" Filter Channel.
- ₩ 14" 25" Adjustable Width Dimension.
- ₩ 17" 27" Adjustable Depth Dimension.
- Shipped Knocked Down Flat in Carton with Assembly Hardware.
- Welded Tube Construction, Powder Coat Paint.



CONDENSING UNIT TIE DOWN BRACKET

- 14 Gauge Galvanized Steel, Hot Dipped AFTER Punching.
- Slotted Holes for Easy Installation.
- Packaged 4 Brackets per Pack, 50 Packs per Box.
- w Engineering Data Provided in each Pack.
- Brackets are 1" Wide & Powder Coated, 556-2 is 2" Wide x 6" Long & Powder Coated.



554 4" Long 556 6" Long 556-2 6" Long 558 8" Long



301- R RADIUS PLENUM

- 26 gauge Galvanized Steel, 21" Tall.
- ₩ Internally insulated with R-6 liner.
- Sized to fit air handler.

750 DRAIN PAN

- Available in 26 gauge and 24 gauge Galvanized Steel.
- One ¾" female PVC nipple installed in the center of short side unless specified otherwise.



- 24 gauge Galvanized Steel.
- 20 gauge support rails for placement of horizontal Air Handler.
- Options: With or without ¾" female nipple standard location is C/L long side. Eyebolts or "S" hooks for suspending unit are available.

667 PACKAGE UNIT ADAPTERS, SUPPLY & RETURN

- 26 gauge Galvanized Steel.
- 1" deep panel sized to fit supply and return air openings. Collar diameter %" undersized. 1" internal insulation.
- Packaged as kit supply and return adapters.

PL-4 PLENUM BOX LEG

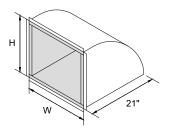
- ₩ 22 gauge Galvanized Steel. 3" x 3" tapered leg 4" long.
- ₩ Ideal for 301-CB, 301-SM and 301-DB plenum boxes.

R-6 DUCT BOARD TRIANGLE BOXES

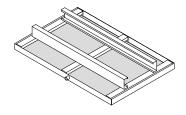
- ** Assembled with staples and UL SMACNA Tape.
- ₩ Four sizes available.

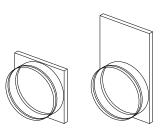
R-6 DUCT BOARD REDUCER BOXES

- Assembled with staples and UL SMACNA tape.
- Four sizes available.







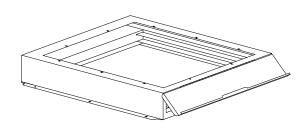












FILTER HOUSING FOR AIR HANDLERS & GAS FURNACES

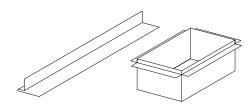
Fits Air Handlers & Furnaces through 5 tons.

22 Gauge Galvanized Steel.

Fully Hinged Door - Magnetic Closure.

Series 3 Accepts 1" or 2" Thick Filters.

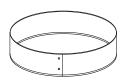
Series 6 Accepts 1", 2" or 4" Thick Filters.



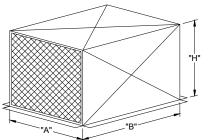
612 CAN STOCK30 Gauge Galvanized Steel
10 ft. lengths or cut-to-size



275 MANUAL VOLUME DAMPER



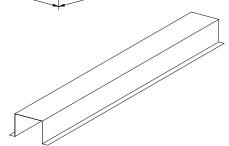
273 END CAP



550 CONDENSING UNIT COVER

24 Gauge Galvanized Steel (sides and top).

Expanded Metal in both "A" x "H" openings.



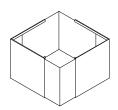
560 LINE COVER

565 LINE COVER with CAP

Available in 8-ft. and 10-ft. lengths, 28 gauge and 26 gauge Galvanized Steel.

461 EXPAND-O-DUCT 8" x 8" - 14" x 14" **465 EXPAND-O-DUCT** 12" x 12" - 22" x 22"

469 EXPAND-O-DUCT 16" x 16" - 30" x 30"

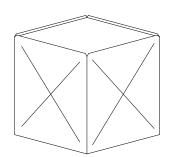


Ideal as inside liner for fiberglass duct to support fire damper.

22 gauge Galvanized Steel, 11" long.

Edges interlock - no cutting necessary.





301 PLENUM - GALVANIZED STEEL

Internal Insulation Available: ½" x 2# Density Liner
1" x 1.5# Density Liner
2" x 1.5# Density Liner

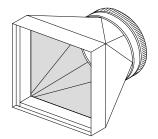
- Plenums are available in 28 gauge thru 22 gauge.
- Button punch snaplock seam construction (4 sides) and recessed end cap standard.
- Plenums are shipped knocked-down (5 pieces) and strapped.

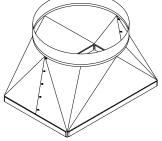
480 RECTANGLE TO ROUND TRANSITION

- Galvanized Steel
- Available with crimp and bead collar for flexible duct attachment.
- Transitions to 12" diameter and smaller fabricated from 28 gauge galvanized steel.
- Transitions to 14" diameter and larger fabricated from 26 gauge galvanized steel.
- Center-line taper is standard for Transitions. If "flat on one side" style taper is required, note the side to be flat as the first size given. For example, order size 20" x 16" 12" rd. F.O.B. and the Transition will be flat on the 20" side.



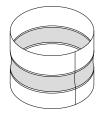
- ₩ Galvanized Steel
- Internally insulated with duct liner, R-4.2
- Transitions to 12" diameter and smaller fabricated from 28 gauge galvanized steel.
- Transitions to 14" diameter and larger fabricated from 26 gauge galvanized steel.
- Collar crimped and beaded for flexible duct connection.
- 4" straight-away on rectangular end.
- Galvanized Steel sleeve inside required by code.





1480-FL RECTANGLE TO ROUND TRANSITION

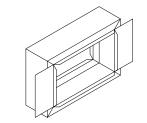
- ₩ Internally insulated with duct liner, R-6.0
- Transitions to 12" diameter and smaller fabricated from 28 gauge galvanized steel.
- Transitions to 14" diameter and larger fabricated from 26 gauge galvanized steel.
- Collar crimped and beaded for flexible duct connection.
- 4" straight-away on rectangular end.
- Galvanized Steel sleeve inside required by code.



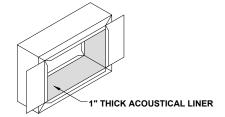
412-R FLEX CONNECTOR FOR ROUND END OF 480, 1480 AND 1480-FL



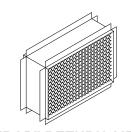
PASSIVE RETURN AIR SLEEVES



"PR" PASSIVE RETURN
AIR SLEEVE



"SK" SILENT KNIGHT PASSIVE RETURN AIR SLEEVE



"RAP" RETURN AIR PATHWAY KIT

DUCT HANGERS

795 DUCT HANGER STRAP

Galvanized Steel 1" and 2" wide, 10-ft. long Available in 28 ga., 26 ga., 24 ga.

798 DUCT HANGER STRAP

Galvanized Steel 1.5" wide x 100-ft. roll Available in 26 ga.

792 TYING WIRE

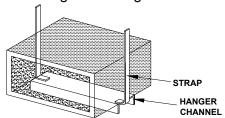
18 gauge Galvanized 830-ft. Handi-Reel

777 DUCT HANGER STRAP

.019" thick Aluminum 1" x 200-ft. roll

697 DUCT BOARD HANGER CHANNEL

Galvanized Steel 10-ft. long Available in 26 ga. and 22 ga.



797 DUCT HANGER STRAP

Galvanized Steel
1" wide x 100-ft. roll
Available in 26 ga. and 22 ga.

799 DUCT HANGER STRAP

Galvanized Steel 2" wide x 100-ft. roll Available in 28 ga., 26 ga., 24 ga.

793 ANGLE

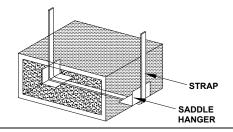
Galvanized Steel Available in 30 ga. and 26 ga.

778 DUCT HANGER STRAP

.019" thick Aluminum 1" x 100-ft. roll

695 SADDLE HANGER for DUCT BOARD

22 ga. Galvanized Steel 4" wide, 2" x 2" angle



MOUNTING BRACKETS



1252 MOUNTING BRACKET

Clip-on bracket for use with flanged Boots and Boxes 25" long, 26 ga. Galvanized

1250 MOUNTING BRACKET

Clip-on bracket for use with flanged Boots and Boxes 25" long, 24 ga. Galvanized

1250-16 MOUNTING BRACKET

Clip-on bracket for use with flanged Boots and Boxes 17" long, 24 ga. Galvanized

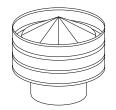


1254 MOUNTING BRACKET

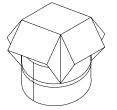
Screw-on bracket for use with unflanged Boots and Boxes 25" long, 26 ga. Galvanized



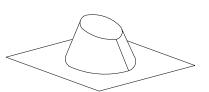
VENT TOPS & FLASHINGS



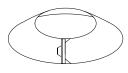
332 VENT TOP with WIND BAND



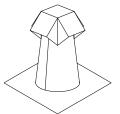
334 VENT TOP



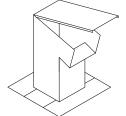
336 ROOF FLASHING



339 STORM COLLAR



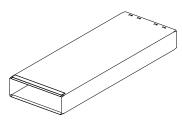
341 ROOF JACK for FLAT ROOF (Shown)



353 ROOF JACK for REFRIGERANT LINES

341-P ROOF JACK for PITCHED ROOF

WALLSTACK & FITTINGS

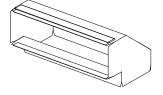


201 WALLSTACK DUCT

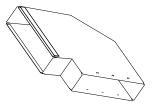
Wallstack duct is furnished in half sections,

Supplied with button lock side seams. 28 ga.

nested and strapped. 5 joints per bundle.



240 90° ELBOW SHORT WAY (Shown) (245 45° ELBOW SHORT WAY)

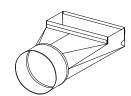


230 90° ELBOW LONG WAY (Shown) (235 45° ELBOW LONG WAY)



Galvanized Steel.

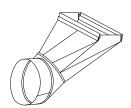
231 STRAIGHT BOOT



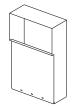
233 90° ANGLE BOOT



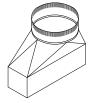
234 CENTER END BOOT



236 ADJUSTABLE OFFSET BOOT



223 STACKHEAD (12" THROAT)
222 STACHHEAD (7" THROAT)



232 RANGE HOOD TRANSITION 3" RECTANGULAR STRAIGHTAWAY



MOBILE HOME DUCT ACCESSORIES

SUPPLY AIR

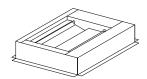


920 SUPPLY CONNECTOR

with GASKET and DAMPER

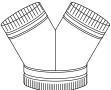


925 BUSHING

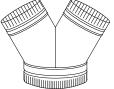


935 DAMPER SECTION

(To fit beneath furnace. Top is removable to be used flat.)



265 TAPERED REDUCER

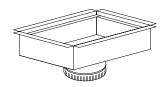


965 WYE

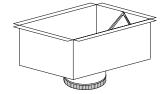


261-L STARTING COLLAR 6" LONG

RETURN AIR



900 RETURN AIR BOX



905 RETURN AIR BOX

6" DEEP with RACK for one FILTER 10" DEEP with "A" RACK for two FILTERS



945 FILTER



950 FLOOR GRILLE

MOBILE HOME DUCT KITS

971	SINGL	E WIDE DUCT KIT, consisting of:	972	SINGL	E WIDE DUCT KIT, consisting of:
905 950	1 ea. 1 ea.	R/A Box 12" x 20" - 14" oval 12" x 20" Floor Grille	905 950	1 ea. 1 ea.	R/A Box 12" x 20" - 12" round 12" x 20" Floor Grille
945	2 ea.	10" x 20" x 1" Filter	945	2 ea.	10" x 20" x 1" Filter
920	1 ea.	12" Supply Connector	920	1 ea.	12" Supply Connector
974	SINGL	E WIDE DUCT KIT, consisting of:	976	DOUB	LE WIDE DUCT KIT, consisting of:
974 905	SINGL	E WIDE DUCT KIT, consisting of: R/A Box 12" x 20" - 14" oval	976 905	DOUB	LE WIDE DUCT KIT, consisting of: R/A Box 12" x 20" - 14" oval
		, 3			, G
905	1 ea.	R/A Box 12" x 20" - 14" oval	905	1 ea.	R/A Box 12" x 20" - 14" oval
905 950	1 ea. 1 ea.	R/A Box 12" x 20" - 14" oval 12" x 20" Floor Grille	905 950	1 ea. 1 ea.	R/A Box 12" x 20" - 14" oval 12" x 20" Floor Grille



COMMERCIAL DUCT PRODUCTS

LET CROWN BE YOUR FULL-SERVICE COMMERCIAL DUCT PROVIDER

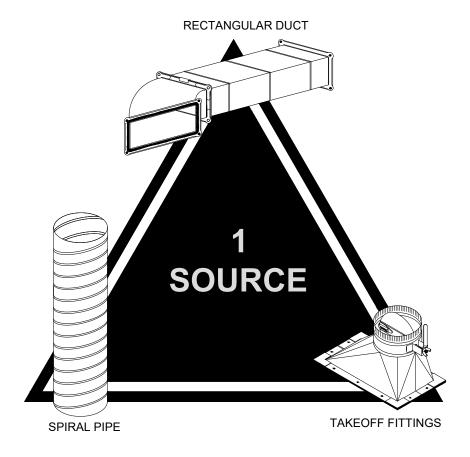
IT'S EASY TO GET GOING

You share your blueprints, material list or shop drawings with your Crown distributor.

No-cost quotes via Crown's Automated Estimating Program.

Job initiated and scheduled per your delivery goal.

Job site trailers available for large or multiple shipment jobs.



QUALITY CONSTRUCTION & CUSTOM SPECIFICATIONS WITH EVERY SHIPMENT

Commercial duct work is available in galvanized, paint-grip, and stainless steel.

Rectangular duct is available insulated with internal duct liner.

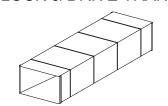
Rectangular and round duct is available in custom lengths to accommodate various job conditions.

All duct work is labeled for easy identification.

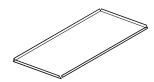


RECTANGULAR DUCT WORK

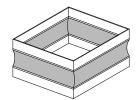
S-LOCK & DRIVE TRANSVERSE CONNECTION



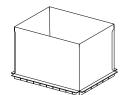
401 RECTANGULAR DUCT



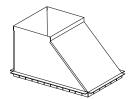
411 END CAP



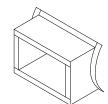
412 FLEX CONNECTOR



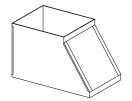
406 STARTING COLLAR



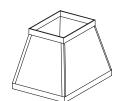
408 BOOT TAP



406-R GRILLE TAP



416 REDUCER



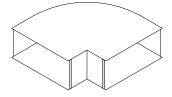
420 TRANSITION



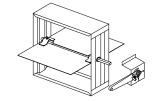
422 MANUAL VOLUME DAMPER



445 SHORT WAY 45° ELBOW 435 LONG WAY 45° ELBOW (NOT SHOWN)



440 SHORT WAY 90° ELBOW 430 LONG WAY 90° ELBOW (NOT SHOWN)

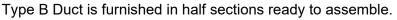


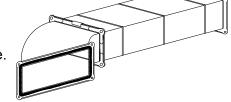
422-XS MANUAL VOLUME DAMPER

RECTANGULAR DUCT TYPE B

FLANGED BOLT TOGETHER TRANSVERSE CONNECTION

800 SERIES TYPE B DUCT





Type B Duct fittings, reducers, transitions, and elbows are furnished assembled ready to install.

Type B Duct sections are furnished in two standard lengths, 56 ¼" and 44 ¼". Shorter lengths supplied as required.

Type B Duct sections are easily joined by four bolts/nuts (supplied). With the use of butyl gasket (supplied) no fabric and mastic are needed to assure air tight transverse joints.

RECTANGULAR DUCT AVAILABLE WITH INTERNAL INSULATION.

CONTACT OUR COMMERCIAL DUCT DIVISION (800-818-7144) FOR PRICING AND AVAILABILITY.



TURNING VANE & RAIL



490 4" TURNING VANE

24 Gauge Double Wall 5 1/2" Overall Width 10 ft. Sections

496 2" TURNING VANE

26 Gauge Double Wall 10 ft. Sections

492 4" VANE RAIL

24 Gauge 10 ft. Sections

498 2" VANE RAIL

24 Gauge 10 ft. Sections

No. 496 2" Turning Vane is available on **special order basis**. Allow additional lead time.

TRANSVERSE DUCT CONNECTORS

AVAILABLE IN 5-ft. OR 10-ft. LENGTHS

PACKAGED 100-ft. PER BUNDLE



FLAT S-LOCK

1" STANDING BAR-LOCK

1324 24 GA.

1322 22 GA.

1320 20 GA.

1028 28 GA. 1026 26 GA. 1024 24 GA.

FLAT DRIVE

1228 28 GA. 1226 26 GA. 1224 24 GA.

1 5/8"

STANDING DRIVE

1624 24 GA.

1622 22 GA.

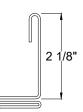
1620 20 GA.

1 ½" STANDING BAR-LOCK

1424 24 GA. 1422 22 GA. 1420 20 GA.

STANDING S-LOCK

1126 26 GA. 1124 24 GA.

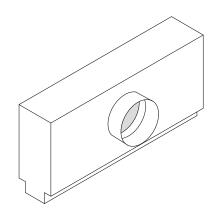


2" STANDING BAR-LOCK

1524 24 GA. 1522 22 GA. 1520 20 GA.

SLOT DIFFUSER PLENUMS

- 26 Gauge Galvanized Steel, Standard
- 1" x 1.5 lb. Density Internal Insulation, Standard
- ₩ 10" Standard Height
- Plenum Length: 5-ft. and under
- Round Collars Sized 4" through 9" Diameter
- ₩ Oval Collars Sized 10" and Larger Diameter
- Rectangular End Treatment as Required by Diffuser Spec



2001 SLOT DIFFUSER PLENUM



SINGLE WALL SPIRAL DUCT WORK

SINGLE WALL SPIRAL PIPE & FITTINGS

Standard: Galvanized Steel sheet per ASTM A653, CS Type B.

Optional: Galvannealed Steel sheet (paintable) per ASTM A653. Coating designation A40.

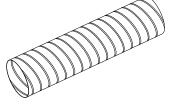
Optional: Stainless Steel Type 304-2B.

Pipe diameters are nominal. Fittings are fabricated 1/8" undersized.

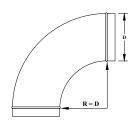
Steel Gaures.

Oleci Gauges.	
Diameter	
4" - 14"	
16" - 26"	
28" - 48"	

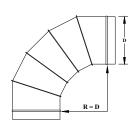
Pipe	Fittings
26 ga.	24 ga.
24 ga.	22 ga.
22 ga.	20 ga.



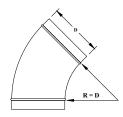
SP6101 SPIRAL PIPE 4" - 48" Diameter 10 ft. Jts. Standard



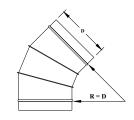
SP6111 90° ELBOW 4" - 12" Die Stamped



SP6111 90° ELBOW 14" - 48" 5 Piece Gorelock



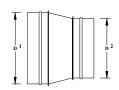
SP6121 45° ELBOW 4" - 12" Die Stamped



SP6121 45° ELBOW 14" - 48" 3 Piece Gorelock



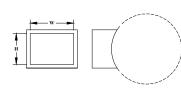
SP6680 COUPLING 6" Long



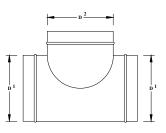
SP6265 REDUCER



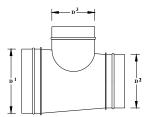
SP6273 END CAP



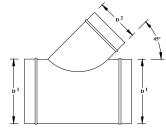
SP6406 GRILLE TAP



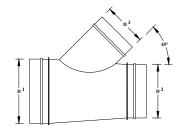
SP6271 90° TEE



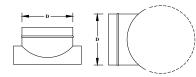
TEE



SP6271R REDUCING SP6276 45° LATERAL



SP6276R REDUCING LATERAL





CONTACT OUR COMMERCIAL DUCT DIVISION (800-818-7144) FOR SPECIFICATIONS, PRICING AND AVAILABILITY.

SP6307 90° SADDLE TAP

SP6175 DAMPER SLEEVE



SINGLE WALL SPIRAL DUCT WORK with The EDGE® GASKET SYSTEM

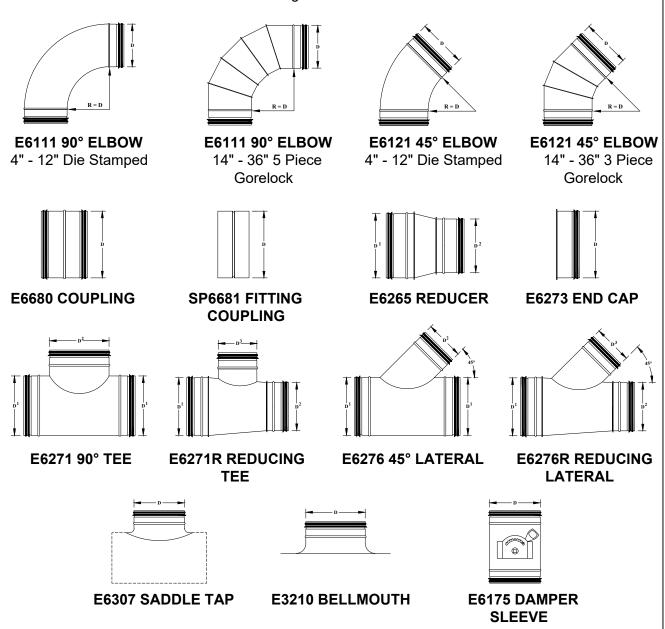
The *EDGE*[®] **System** eliminates the sealing of all connections in your spiral pipe system. This system will not only provide labor savings for the installer, it is also great for exposed systems.

FEATURES

All fittings have a factory installed EPDM gasket, which has an operating temperature range of -20° F to 212° F. The smoke and flame spread rating is 0/0.

The gasket construction is machine applied black EPDM wiper base and green EPDM hollow seal that will act as the sealing section.

The EDGE® System has been tested in accordance to SMACNA's Air Duct Leakage Test Manual and meets SMACNA Class 3 leakage standards.



CONTACT OUR COMMERCIAL DUCT DIVISION (800-818-7144) FOR PRICING AND AVAILABILITY.



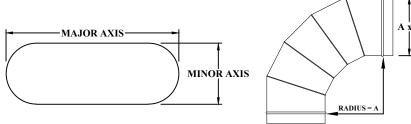
SINGLE WALL FLAT OVAL SPIRAL DUCT WORK

SINGLE WALL FLAT OVAL SPIRAL PIPE & FITTINGS

Standard: Galvanized Steel sheet per ASTM A653, CS Type B.

Optional: Galvannealed Steel sheet (paintable) per ASTM A653. Coating designation A40.

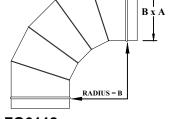
Flat Oval Duct is for positive pressure applications only.



FO6101 FLAT OVAL PIPE

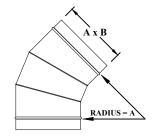
A x B

FO6111 HARD BEND 90° ELBOW



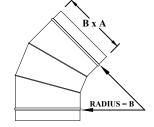
FO6112 EASY BEND 90° ELBOW "B" = MINOR AXIS DIMENSION. "A" = MAJOR AXIS DIMENSION

"A" = MAJOR AXIS DIMENSION. "B" = MINOR AXIS DIMENSION.



FO6121 HARD BEND 45° ELBOW

"A" = MAJOR AXIS DIMENSION. "B" = MINOR AXIS DIMENSION



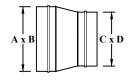
FO6122 EASY BEND 45° ELBOW

"B" = MINOR AXIS DIMENSION. "A" = MAJOR AXIS DIMENSION.



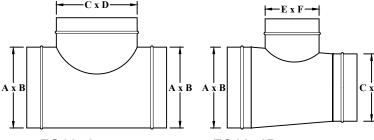
FO6680 COUPLING

"A" = MAJOR AXIS DIMENSION. "B" = MINOR AXIS DIMENSION.



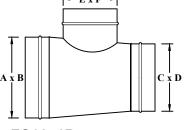
FO6265 REDUCER

"A" & "C" = MAJOR AXIS DIMENSION. "B" & "D" = MINOR AXIS DIMENSION.



FO6271 90° TEE

"A" & "C" = MAJOR AXIS DIMENSION. "B" & "D" = MINOR AXIS DIMENSION.



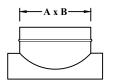
FO6271R REDUCING 90° TEE

"A", "C" & "E" = MAJOR AXIS DIMENSION. "B", "D" & "F" = MINOR AXIS DIMENSION



FO6273 END CAP

"A" = MAJOR AXIS DIMENSION. "B" = MINOR AXIS DIMENSION



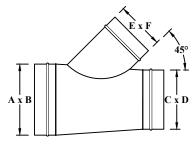
FO6307 90° SADDLE TAP

"A" = MAJOR AXIS DIMENSION. "B" = MINOR AXIS DIMENSION.

ΑxВ В

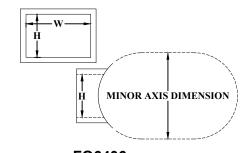
FO6276 45° LATERAL

"A" & "C" = MAJOR AXIS DIMENSION.
"B" & "D" = MINOR AXIS DIMENSION.



FO6276R REDUCING 45° LATERAL

"A". "C" & "E" = MAJOR AXIS DIMENSION. "B", "D" & "F" = MINOR AXIS DIMENSION.



FO6406 GRILLE TAP

W x H = GRILLE DIMENSIONS TO FIT MINOR AXIS DIMENSION.

CONTACT OUR COMMERCIAL DUCT DIVISION (800-818-7144) FOR SIZES, GAUGES, SPECIFICATIONS, PRICING AND AVAILABILITY.



DOUBLE WALL SPIRAL DUCT WORK

DOUBLE WALL SPIRAL PIPE & FITTINGS

Outer wall Galvanized Steel sheet per ASTM A653, CS Type B.

Outer wall (optional) Galvannealed Steel sheet (paintable) per ASTM A653. Coating designation A40.

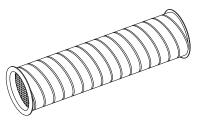
Outer wall (optional) Stainless Steel Type 304 2B

Pipe inner wall Galvanized Perforated Steel.

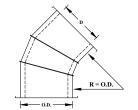
Outboard flange transverse connection.

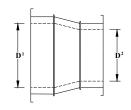
Steel Gauges: (outer wall)

Diameter I.D.	Pipe	Fittings
6" - 14"	26 ga.	24 ga.
16" - 26"	24 ga.	22 ga.
28" - 46"	22 ga.	20 ga.



R-O.D.



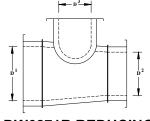



DW6101 SPIRAL PIPE 6" - 46" Diameter (I.D.) 8 ft. Jts. Standard

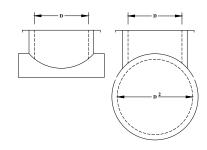
DW6111 90° ELBOW 5 Piece Gorelock

DW6121 45° ELBOW DW6265 REDUCER 3 Piece Gorelock







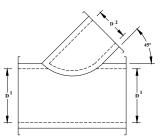


DW6271 90° TEE

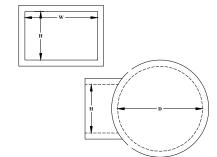
DW6271R REDUCING 90° TEE

DW6273 END CAP

DW6307 SADDLE TAP







DW6276 45° LATERAL

DW6276R REDUCING 45° LATERAL

DW6406 GRILLE TAP

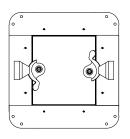
CONTACT OUR COMMERCIAL DUCT DIVISION (800-818-7144) FOR SPECIFICATIONS, PRICING AND AVAILABILITY.



UNIVERSAL ACCESS DOOR

- For Sheet Metal Duct or 1" and 1 ½" Duct Board
- Door Construction: 24 Gauge Galvanized Steel

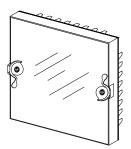
 Dovetails are 26 Gauge Galvanized Steel
- Door Sizes 6" x 6" through 16" x 16" Provided with 2 Cam Locks
- Larger Sizes Provided with 4 Cam Locks



450 ACCESS DOOR

ACCESS DOOR

- Available Sizes: 6" x 6" 24" x 24"
- Removable 24 Gauge Insulated Double Panel Door, 24 Gauge Frame
- Dual Cam Locks (4 Cam Locks on sizes 16" x 16" & larger)
- 1" Thick Insulation in Door Panel
- ** ½" Wide, ½" Thick Dual Gasket (Door to Frame / Frame to Duct)



451 ACCESS DOOR

ACCESS DOOR FOR ROUND PIPE

- 1" Flange Contoured to fit Round Sheet Metal Duct
- Construction: 24 Gauge Galvanized Steel Door 26 Gauge Galvanized Steel Body
- Door Sizes 6" x 6" through 16" x 16" Provided with 2 Cam Locks, Larger Sizes Provided with 4 Cam Locks
- Gasket on Door Ensures Air Tight Seal

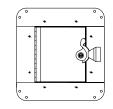


450-R ACCESS DOOR

ACCESS DOORS WITH HINGE

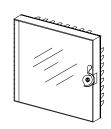
- For Sheet Metal Duct or 1" and 1 ½" Duct Board
- Door Construction: 24 Gauge Galvanized Steel

 Dovetails are 26 Gauge Galvanized Steel
- ₩ Hinged Door with Cam Lock
- W Door Sizes Available: 6" x 6" through 24" x 24"



450-H ACCESS DOOR

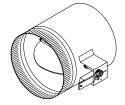
- ₩ Door Sizes Available: 6" x 6" through 24" x 24"
- 24 Gauge Insulated Double Panel Door, 24 Gauge Frame
- Hinged Door with Cam Lock
- 1" Thick Insulation in Door Panel
- ½" Wide, ½" Thick Dual Gasket (Door to Frame / Frame to Duct)



451-H ACCESS DOOR



DAMPER SLEEVES

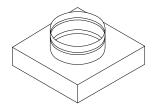


175-XS1 DAMPER SLEEVE 2" DAMPER HANDLE STANDOFF (SIZES 4" - 12")



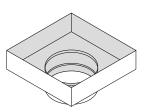
with %" SOLID ROD AXIS & 2" STANDOFF (4" - 20")

ADAPTERS



666 ADAPTER

- Rectangular dimension made 3/16" oversize Round Collar dimension made 1/8" undersize
- Sizes 4" x 4" thru 24" x 24" 28 gauge Sizes 26" x 26" thru 30" x 30" - 26 gauge
- 3" Deep Rectangular End 3" Long Round Collar
- ₩ Oval collars also available



666-B ADAPTER BLACK INTERIOR

- Rectangular dimension made ¼" oversize Round Collar dimension made ¼" undersize
- All sizes 26 gauge
- 2 %" Deep Rectangular End 2 34" Long Round Collar
- ₩ Black Interior

NOTES AND FIGURES



COMMERCIAL TAKEOFF FITTINGS

3000 Series Takeoff Fittings for Commercial Duct Installation.

- Made to meet SMACNA gauge standards. Maximum 2" w.g. Positive Static Pressure. (SMACNA HVAC Duct Construction Standards Metal and Flexible 2nd Edition 1995)
- Fabricated with continuous weld longitudinal seam for no air leakage at 2" w.g. static pressure. Eliminates air leaks caused by riveted or spot welded seams.
- Easy to install, features designed to reduce job installation costs.

W	Specifications:	Collar Diameter	Galvanized Steel Gauge
---	-----------------	-----------------	------------------------

4" through 8" 28 gauge 9" through 14" 26 gauge 16" through 20" 24 gauge

- **₩** Collar length is 5 ½" all sizes.
- "D" suffix designates fittings with reinforced axis manual volume damper.

Sizes 4" through 12" have reinforced damper axis with $\frac{1}{4}$ " regulator.

Sizes 14" through 20" have \(\frac{1}{8} \)" square continuous rod damper axis.

"DS" suffix designates fittings with 2" damper handle standoff for blanket insulation.

Sizes 4" through 12" have $\frac{1}{4}$ " continuous rod damper axis, locking regulator and grommets installed at the collar penetrations.

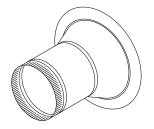
Sizes 14" through 20" have %" continuous rod damper axis, locking regulator and grommets installed at the collar penetrations.

"DS2" suffix designates fittings sized 4" through 12" with 2" damper handle standoff and $\frac{3}{8}$ " continuous rod damper axis, locking regulator and grommets installed at the collar penetrations.

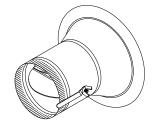
NOTES AND FIGURES



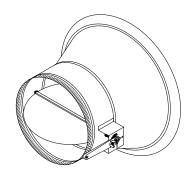
CONICAL TAKEOFF



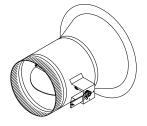
3210 CONICAL



3210-D CONICAL with DAMPER



3210-DS CONICAL with \(^3\)\" SOLID ROD AXIS & 2" STANDOFF (14" - 20")



3210-DS CONICAL with 2" DAMPER HANDLE STANDOFF (4" - 12")



3210-DS2 CONICAL with $\frac{3}{8}$ " SOLID ROD AXIS & 2" STANDOFF (4" - 12")

THE No. 3210 SERIES TAKEOFFS HAVE 1" WIDE GASKET ON THE OUTBOARD FLANGE.

CONICAL SPIN-IN TAKEOFF



3200 CONICAL SPIN-IN



3200-D CONICAL SPIN-IN with DAMPER



3200-DS CONICAL SPIN-IN with %" SOLID ROD AXIS & 2" STANDOFF (14" - 20")



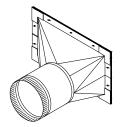
3200-DS CONICAL SPIN-IN with 2" DAMPER HANDLE STANDOFF (4" - 12")



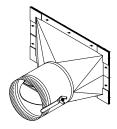
3200-DS2 CONICAL SPIN-IN with 3/8" SOLID ROD AXIS & 2" STANDOFF (4" - 12")



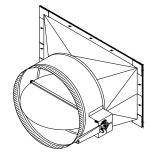
RECTANGULAR TO ROUND TAKEOFF



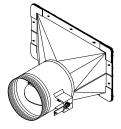
3300 45° TAKEOFF



3300-D 45° TAKEOFF with DAMPER



3300-DS 45° TAKEOFF with 3/8" SOLID ROD AXIS & 2" STANDOFF (14" - 20")



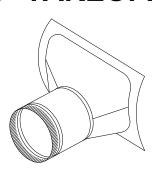
3300-DS 45° TAKEOFF with 2" DAMPER HANDLE STANDOFF (4" - 12")



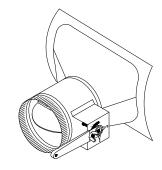
3300-DS2 45° TAKEOFF with \(^3\)\" SOLID ROD AXIS \(^2\)\" STANDOFF (4" - 12")

THE No. 3300 SERIES TAKEOFFS HAVE 1" WIDE GASKET ON THE RECTANGULAR OUTBOARD FLANGE.

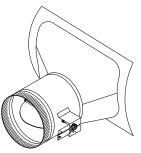
45° TAKEOFF FOR ROUND PIPE



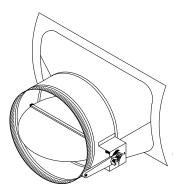
3305 TAKEOFF



3305-DS2 TAKEOFF with %" SOLID ROD AXIS & 2" STANDOFF (6" - 12")



3305-DS TAKEOFF with 2" DAMPER HANDLE STANDOFF (6" - 12")



3305-DS TAKEOFF with %" SOLID ROD AXIS & 2" STANDOFF (14" - 20")

THE No. 3305 SERIES TAKEOFFS HAVE 1" WIDE GASKET ON THE RECTANGULAR OUTBOARD FLANGE.



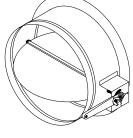
STRAIGHT TAKEOFF



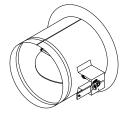
3710 TAKEOFF



3710-D TAKEOFF with DAMPER



3710-DS TAKEOFF with %" SOLID ROD AXIS & 2" STANDOFF (14" - 20")



3710-DS TAKEOFF with 2" DAMPER HANDLE STANDOFF (4" - 12")



3710-DS2 TAKEOFF with \(^3\)\section SOLID ROD AXIS \(^2\) 2" STANDOFF (4" - 12")

THE No. 3710 SERIES TAKEOFFS HAVE 1" WIDE GASKET ON THE OUTBOARD FLANGE.

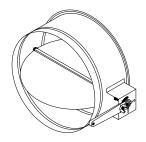
STRAIGHT SPIN-IN TAKEOFF



3720 SPIN-IN TAKEOFF



3720-D SPIN-IN TAKEOFF with DAMPER



3720-DS SPIN-IN TAKEOFF with %" SOLID ROD AXIS & 2" STANDOFF (14" - 20")



3720-DS SPIN-IN TAKEOFF with 2" DAMPER HANDLE STANDOFF (4" - 12")



3720-DS2 SPIN-IN TAKEOFF with 3/8" SOLID ROD AXIS & 2" STANDOFF (4" - 12")



NUMERICAL INDEX

		1401411	 OAL IIIL			
PART#	DESCRIPTION I	PAGE		PART#	DESCRIPTION	PAGE
88	Duct Board Box R-6	4		354	Plaster Frame	3
101 & 100	Snaplock Pipe & Rigid Vent Pipe	e 1		356	Plaster Frame with Boot	3
105	Flexell Pipe	1		357	Blind Box	3
107	Compressed Flexell Pipe	1		400 Series	S & D Rectangular Duct Work	20
111	Adjustable Elbow 90°	2		412-R	Round Flex Connector	15
121	Adjustable Angle 45°	2		450	Universal Access Door	26
175	Damper Sleeve	8		450-H	Access Door with Hinged Door	
	•					
175-X	Damper Sleeve w/Stand-off	8		450-R	Access Door for Round Pipe	26
175-XS	Commercial Grade No. 175-X	27		451	Access Door	26
201	Wall Stack Duct	17		451-H	Access Door with Hinged Door	
211	Wall Stack End Cap	17		461	Expand-O-Duct	14
222	Stackhead w/7" Throat	17		465	Expand-O-Duct	14
223	Stackhead w/12" Throat	17		469	Expand-O-Duct	14
230	90° Wall Stack L-W Elbow	17		480	Square-to-Round Transition	15
231	Wall Stack Straight Boot	17		490	4" Turning Vane	21
232	Range Hood Transition	17		492	4" Push-On Vane Rail	21
233	Wall Stack Angle Boot	17		496	2" Turning Vane	21
234	Wall Stack Center End Boot	17		498	2" Push-On Vane Rail	21
235	45° Wall Stack L-W Elbow	17		500	Adjustable Return Air Stand	12
236	Wall Stack Adj. Offset Boot	17		550	Condensing Unit Cover	14
240	90° Wall Stack S-W Elbow	17		554	4" Long Tie Down Bracket	12
241	Straight Register Boot	3		556 (-2)	6" Long Tie Down Bracket	12
242	Framed Register Boot	3		558	8" Long Tie Down Bracket	12
243	90° Angle Register Boot	3		560	Line Cover	14
243-F	Framed 90° Angle Register Boo			565	Line Cover with Cap	14
244	Center End Register Boot	3		600	Adjustable Return Air Stand	12
244-F	Framed Center End Boot	3		612	Can Stock	14
245	45° Wall Stack S-W Elbow	17			Duct Board Tab Collar	8
246				619		8
	Adjustable Register Boot	3			Inside Ring	
261 Series	Start Collar - Metal Duct	7			Duct Board Spin-Ins	. 8
265	Tapered Reducer	2			Ring Seal Collars for Metal Duc	
266	Flat Reducer	2		666	Square-to-Round Adapter	27
269	Register Box - Uninsulated	3		666-B	Adapter with Black Interior	27
271	Tee	2		667	Package Unit Adapters	13
273	End Cap for Round Pipe	14		680	Flex Duct Connector Sleeve	7
275	Manual Volume Damper	14		695	Saddle Hanger - Duct Board	16
276	In-line Wye	2		697	Duct Board Hanger Channel	16
277	Bull Nose Wye	2			Dryer Box Items	11
278	One Way Adjustable Wye	2			Gasket Flange Collars	9
279	Two Way Adjustable Wye	2			Peel Off Gasket Flange Collars	
301	Plenum	15				7
		12			Spin-Ins for Sheet Metal	
301-CB	Plenum Unit Stand			750	Auxiliary Drain Pan	13
301-DB	Metal Framed Duct Board Stand			757	Auxiliary Drain Pan with Rails	13
301-R	Radius Back Plenum	13		777	1" x 100' Aluminum Strap 16	
301-SM	Plenum Unit Stand	12		778	1" x 200' Aluminum Strap 16	
305	Round Take-Off	3		792	Tying Wire	16
306	Adjustable Take-Off	3		793	90° Angle 10 Ft. Long	16
309	Side Take-Off	3		795	Hanger Strap 10 Ft. Long	16
310 Series	Take-Off with Gasket	10		797	1" x 100' Hanger Strap	16
311 Series	Take-Off with Peel-off Paper	10		798	1.5" x 100' Hanger Strap	16
332	Vent Top with Wind Band	17		799	2" x 100' Hanger Strap	16
334	•	17			<u> </u>	
	Vent Top			800 Series	TDF Rectangular Duct Work	20
336	Roof Flashing	17		900	Return Air Box 6" Deep	18
339	Storm Collar	17		905	Return Air Box 10" Deep	18
341	Roof Jack for Flat Roof	17		920	Supply Connector	18
341-P	Roof Jack for Pitched Roof	17		925	Supply Bushing	18
349 Series	Side Wall Vent	11		935	Back Draft Damper 4" Deep	18
350 Series	Roof Cap	11		945	1" Disposable Air Filter	18
353	Refrigerant Line Roof Jack	17		950	Floor Grille	18
			1			. •



NUMERICAL INDEX

NUMERICAL INDEX					
PART#	DESCRIPTION	PAGE	PART#		PAGE
965	Wye	18	1520	2" Standing Barlock 20 Ga.	25
971	Single Wide Duct Kit	18	1522	2" Standing Barlock 22 Ga.	25
972	Single Wide Duct Kit	18	1524	2" Standing Barlock 24 Ga.	25
974	Double Wide Duct Kit	18	1565-CRD	Ceiling Radiation Damper Box	6
976	Double Wide Duct Kit	18	1575-CRD	Ceiling Radiation Damper Box	6
1024	Flat S-lock 24 Gauge	21	1575	Insulated Register Box R-6.0	4
1026	Flat S-lock 26 Gauge	21	1575-G	Ins. Reg. Box w/Gasket R-6.0	5
1028	Flat S-lock 28 Gauge	21	1580	Insulated Register Box R-6.0	4
1124	1" Standing S-lock 24 Gauge	21	1580-G	Ins. Reg. Box w/Gasket R-6.0	5
1126	1" Standing S-lock 26 Gauge	21	1592-CRD	DB Box w/ Ceiling Rad. Damper	6
1224	Flat Drive 24 Gauge	21	1620	Standing Drive Cleat 20 Gauge	25
1226	Flat Drive 26 Gauge	21	1622	Standing Drive Cleat 22 Gauge	25
1228	Flat Drive 28 Gauge	21	1624	Standing Drive Cleat 24 Gauge	25
1242	Insulated Tapered Boot R-4.2	4	1780	Insulated Register Box R-8.0	5
1242-FL	Insulated Tapered Boot R-6.0	4	1788	DB Reg. Box R-8.0	5
1243-FL	R-6 Floor Boot	4	1792	DB Register Box R-8.0	5
1244-FL	R-6 Floor Boot	4	1798	DB Box w/Slanted Top R-8.0	5
1250	Mounting Bracket 24 Gauge	16	2001	Slot Diffuser Plenum	21
1250-16	Mounting Bracket 16" long	16		Commercial Conical Spin-Ins	29
1252	Mounting Bracket 26 Gauge	16		Conical Take-Offs w/Gasket	29
1254	Mounting Bracket Screw on	16		45° Take-Offs	30
1260	Mounting Angle	6	1	45° Take-Offs for Round Pipe	30
1269	Insulated Register Box R-4.2	4	1	Take-Offs w/Gasketed Ring	31
1269-FL	Insulated Register Box R-6.0	4	3720 Series	Spin-Ins	31
1275	Insulated Register Box R-4.2	4	FHE	Filter Housings	14
1284	DB Reg. Box w/o Flange R-4.2	4	PL 4	4" long Plenum Legs	13
1288	DB Reg. Box w/Flange R-4.2	4	PR	Passive Return Sleeves	16
1288-FL	DB Reg. Box w/Flange R-6.0	5	RAP	Return Air Pathway Kit	16
1288-FLG	R-6 DB Box with Gasket	5		Return Air Pathway Kit	16
1292	DB Register Box 11" High R-4.2		RED-1	R-6 Small Reducer D.B. Box	13
1292-CRD	DB Box w/ Ceiling Rad. Damper		RED-2	R-6 Large Reducer D.B. Box	13
1292-FL	DB Register Box 11" High	5	RED-3	R-6 X-Large Reducer D.B. Box	13
1292-FLG	R-6 DB Box with Gasket	5	RED-4	R-6 Jumbo Reducer D.B. Box	13
1293	R-4.2 Slant Top Box with Collar	4	SK	Silent Knight Return Air Sleeve	16
1293-FL	R-6 Slant Top Box with Collar	4	TRI-S	R-6 Small Triangle D.B. Box	13
1298	DB Box w/Slanted Top R-4.2	4	TRI-M	R-6 Medium Triangle D.B. Box	13
1298-FL	DB Box w/Slanted Top R-6.0	5	TRI-L	R-6 Large Triangle D.B. Box	13
1298-FLG	R-6 DB Box with Gasket	5	TRI-XL	R-6 X-Large Triangle D.B. Box	13
1320	1" Standing Bar Lock 20 Ga.	21	1111712	Single Wall Galv. Spiral Duct	22
1322	1" Standing Bar Lock 22 Ga.	21		Single Wall Paint-grip Spiral Duct	22
1324	1" Standing Bar Lock 24 Ga.	21		Single Wall Fitts w/EDGE® Gaske	
1420	1 ½" Standing Barlock 20 Ga.	21		Single Wall Flat Oval Spiral Duct	24
1422	1½" Standing Barlock 22 Ga.	21		Double Wall Galv. Spiral Duct	2 4 25
1424	1½" Standing Barlock 22 Ga.	21		Double Wall Paint-grip Spiral Duct	
1480	Square-to-Round Trans R-4.2	15		Double Wall Faillt-grip Spiral Duct	25
1480-FL	Square-to-Round Trans R-4.2	15			
1400-1 L	Oquale-to-reduite frails it-0.0	10			

NOTES AND FIGURES





Corporate Office

6390 Philips Highway Jacksonville, FL 32216 (904) 737-7144 (800) 683-7144 (904) 737-3533 fax

Commercial Duct Division

3545 New Kings Road Jacksonville, FL 32209 (904) 924-8340 (800) 818-7144 (904) 924-0841 fax